HOW TO

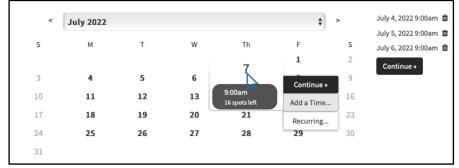
Sign-Up for a Week or Multiple Days

1



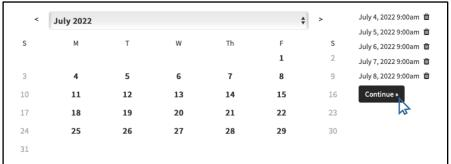
Select your first camp or lesson date and then click 'Add a Time'

2



Select additional camp or lesson dates and then click 'Add a Time' again. Repeat until all desired dates are selected.

3



All selected dates will be visible in your selection bank next to the calendar. Click continue to proceed to payment page.

HOW TO

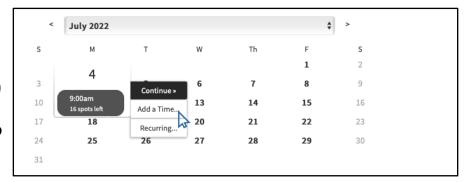
Add Multiple Students to Reservation

1



Select your desired number of students that will be attending camp or lesson together.

2



Select additional camp or lesson dates and then click 'Add a Time' again. Repeat until all desired dates are selected.

3

<	July 2022					; >	July 4, 2022 9:00am 🛍
s	М	Т	w	Th	F	s	July 5, 2022 9:00am fff July 6, 2022 9:00am fff
					1	2	July 7, 2022 9:00am
3	4	5	6	7	8	9	July 8, 2022 9:00am
10	11	12	13	14	15	16	Continue »
17	18	19	20	21	22	23	
24	25	26	27	28	29	30	
31							

All selected dates will be visible in your selection bank next to the calendar. Click continue to proceed to payment page.